SPECIFICATIONS



WF168OM01/02 6½" paper cone mid/woofers, 4/8 ohm

WF168OM01 (4 ohm) and WF168OM02 (8 ohm) are mid/woofers designed for demanding bass and midrange applications. They work equally well for hi-fi, high quality home theater systems, multimedia setups, or high quality personal audio systems.





FEATURES

- FEA optimized suspension for perfect symmetry, reducing even order harmonic distortion
- Balanced Drive motor with perfect force factor symmetry for reduced distortion
- · Vented voice coil former for reduced distortion and compression
- Vented chassis for lower air flow speed reducing audible distortion
- Heavy-duty black fiber glass voice coil bobbin to increase power handling and reduce mechanical losses resulting in better dynamic performance and low-level details
- Progressive suspension with optimized compromise between linearity and soft clipping
- New damper (spider) woven of a mix of polymers and natural fibers for improved durability
- Gold plated terminals to prevent oxidation for long-term reliable connection
- Delivered with foam gasket attached to the frame for hassle-free mounting and secure enclosure sealing



NOMINAL SPECIFICATIONS

	Parameter	WF168OM01		WF168OM02		
Notes		Before burn-in	After burn-in	Before burn-in	After burn-in	Unit
	Nominal size	6	1/2	6	1/2	[inch.]
	Nominal impedance		4 8		8	[ohm]
	Recommended max. upper frequency limit	3 3		3	[kHz]	
1, 3	Sensitivity, 2.83V/1m (average 400-4,000 Hz)	88		85.5		[dB]
2	Power handling, short term, IEC 268-5, no additional filtering					[W]
2	Power handling, long term, IEC 268-5, no additional filtering					[W]
2	Power handling, continuous, IEC 268-5, no additional filtering	60		60		[W]
	Effective radiating area, S _d	1	31	13	31	[cm²]
3, 6	Resonance frequency (free air, no baffle), Fs	39		40		[Hz]
	Moving mass, incl. air (free air, no baffle), Mms	13	3.8	12	12.9	
3	Force factor, Bxl	4.8		6.0		[N/A]
3, 6	Suspension compliance, Cms	1.21		1.21		[mm/N]
3, 6	Equivalent air volume, Vas	29.5		29.5		[lit.]
3, 6	Mechanical resistance, R _{ms}	0.39		0.39		[Ns/m]
3, 6	Mechanical Q, Q _{ms}	8.7		8.4		[-]
3, 6	Electrical Q, Qes	0.47		0.57		[-]
3, 6	Total Q, Qts	0.45		0.54		[-]
4	Voice coil resistance, RDC	3	.2	6.3		[ohm]
5	Voice coil inductance, Le (measured at 10 kHz)	0.30 32 12.4		0.48 32 12.4		[mH]
	Voice coil inside diameter					[mm]
	Voice coil winding height					[mm]
	Air gap height		4	4	4	[mm]
	Theoretical linear motor stroke, Xmax	±4	1.2	±4	1.2	[mm]
	Magnet weight					[g]
	Total unit net weight excl. packaging					[kg]
3, 5	K _{rm}	0.60		0.84		[mohm]
3, 5	E _{rm}	0.88		0.90		[-]
3, 5	K _{Xm}	12	2.1	18	3.4	[mH]
3, 5	Exm	0.	63	0.	64	[-]

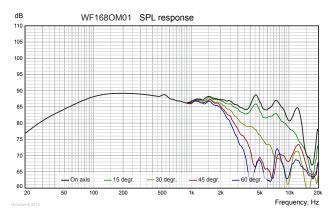
- Note 1 Measured in infinite baffle.
- Note 2 Tested in free air (no cabinet).
- Note 3 Measured using a semi-constant current source, nominal level 2 mA.
- Note 4 Measured at 25 deg. C
 - te 5 It is generally a rough simplification to assume that loudspeaker transducer voice coils exhibit the characteristics of an inductor. Instead it is a far more accurate approach to use the more advanced model often referred to as the "Wright empirical model", also used in LEAP-4 as the TSL model (www.linearx.com), involving parameters K_{rm}, E_{rm}, K_{xm}, and E_{xm}. This more accurate transducer model is described in a technical paper here at our web site.
- Note 6 After burn-in specifications are measured 12 hours after exiting the transducer by a 20 Hz sine wave for 2 hours at level 10/14.1 V_{RMS} (4/8 ohm version). The unit is not burned in before shipping.

Specifications are subject to change without any further notice. Copyright © 2014 by Wavecor Ltd., Guangzhou, China. All rights reserved. Wavecor® is a registered trademark of Wavecor Ltd. For more information please visit www.Wavecor.com

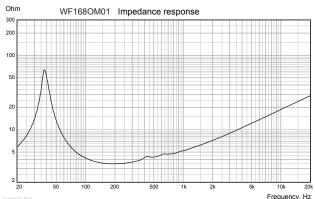
SPECIFICATIONS



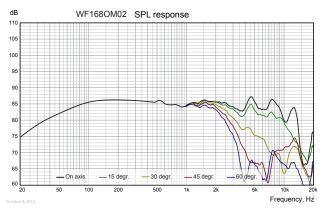
WF168OM01/02 6½" paper cone mid/woofers, 4/8 ohm



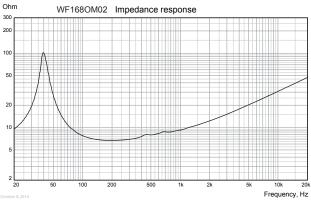
Measuring conditions, SPL
Driver mounting: Flush in infinite
baffle, back side open (no cabinet)
Microphone distance: 1.0 m
Input signal: 2.83 VRMS stepped sine
wave
Smoothing: 1/6 oct.



Measuring conditions, impedance Driver mounting: Free air, no baffle, back side open (no cabinet) Input signal: Stepped sine wave, semicurrent-drive, nominal current 2 mA Smoothing: None



Measuring conditions, SPL
Driver mounting: Flush in infinite
baffle, back side open (no cabinet)
Microphone distance: 1.0 m
Input signal: 2.83 VRMS stepped sine
wave
Smoothing: 1/6 oct.



Measuring conditions, impedance Driver mounting: Free air, no baffle, back side open (no cabinet) Input signal: Stepped sine wave, semicurrent-drive, nominal current 2 mA Smoothing: None

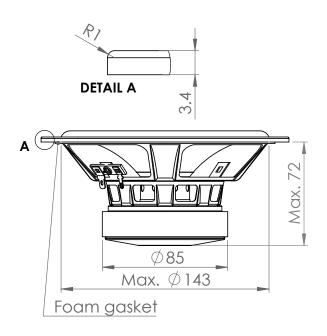
Specifications are subject to change without any further notice. Copyright © 2014 by Wavecor Ltd., Guangzhou, China. All rights reserved. Wavecor® is a registered trademark of Wavecor Ltd.

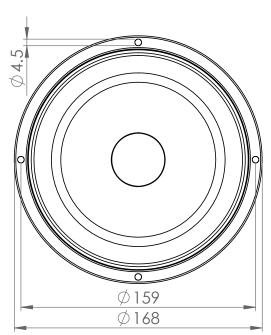
For more information please visit www.Wavecor.com



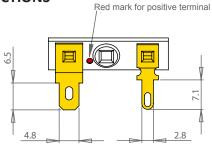
WF168OM01/02 6½" paper cone mid/woofers, 4/8 ohm

OUTLINE DRAWING (nominal dimensions)





CONNECTIONS



Thickness, both terminals: 0.5 mm Terminal plating: Gold

PACKAGING AND ORDERING INFORMATION

Part no. WF1680M01-01	4 ohm version, bulk packaging
Part no. WF168OM02-01	8 ohm version, bulk packaging

Latest update: December 22, 2014