SPECIFICATIONS



SW259WA01/02 10¹/₄" die cast, alu cone subwoofers, 4/8 ohm

SW259WA01 and SW259WA02 are woofers designed for dedicated sub bass applications. They work equally well for high-end hi-fi, high quality home theater systems, and top multimedia setups.

The extremely stiff aluminium cone, the long linear throw, exaggerated ventilation, and the special dynamic linearization short circuiting rings, together make up for an unusually linear and low-distortion woofer. Even at very high signal levels, the unit behaves controlled and without distortion.

Due to low mechanical losses SW259WA01 and SW259WA02 master equally well low level details and extreme dynamic peaks.

FEATURES

- New optimized outer suspension (surround) for improved large-signal handling
 Extramoly rigid aluminium cone to ensure picton motion at high levels and for it
- Extremely rigid aluminium cone to ensure piston motion at high levels and for better heat transfer at high continuous power levels
- New reinforced die cast alu chassis with optimal ventilation and increased stroke
- Venting through holes in cone neck for reduced distortion and compression
- Vented chassis for lower air flow speed reducing audible distortion
- Two internally built-in alu rings for stabilizing the magnetic field leading to lower high-level distortion
 Heavy-duty black fiber glass voice coil bobbin to reduce mechanical losses resulting in better dynamic performance and low-level details
- Large motor structure with 2" voice coil diameter and 145 mm magnet for better control and efficiency
- Black-anodized magnet structure steel parts for increased heat dissipation and power handling
- Long linear stroke motor for reduced distortion at high levels
- Linear suspension with specially designed CONEX damper (spider) for long durability under extreme
 operating conditions
- 4-layer voice coil for increased control and better small-cabinet performance



NOMINAL SPECIFICATIONS

Notes	Parameter	SW259WA01		SW259WA02		
		Before	After	Before	After	Unit
		burn-in	burn-in	burn-in	burn-in	
	Nominal size	10	01⁄4	10)¼	[inch.]
	Nominal impedance		4	1	3	[ohm]
	Recommended max. upper frequency limit	4	00	400		[Hz]
1, 3	Sensitivity, 2.83V/1m (calculated from T/S parameters)	83.5		81.5		[dB]
2	Power handling, short term, IEC 268-5, no additional filtering					[W]
2	Power handling, long term, IEC 268-5, no additional filtering					[W]
2	Power handling, continuous, IEC 268-5, no additional filtering	200		200		[W]
	Effective radiating area, Sd	3	12	3:	12	[cm ²]
3, 6	Resonance frequency (free air, no baffle), F _S	29		24		[Hz]
	Moving mass, incl. air (free air, no baffle), M _{ms}	173		158		[g]
3	Force factor, Bxl	14.5		18.6		[N/A]
3, 6	Suspension compliance, Cms	0.18		0.29		[mm/N]
3, 6	Equivalent air volume, Vas	25		40		[lit.]
3, 6	Mechanical resistance, R _{ms}	3.1		1.64		[Ns/m]
3, 6	Mechanical Q, Q _{ms}	10.0		14.2		[-]
3, 6	Electrical Q, Q _{es}	0.49		0.44		[-]
3, 6	Total Q, Qts	0.46		0.43		[-]
4	Voice coil resistance, RDC	3.3		6.5		[ohm]
5	Voice coil inductance, Le (measured at 1 kHz)	1.5		2.3		[mH]
	Voice coil inside diameter	51		51		[mm]
	Voice coil winding height	31		31		[mm]
	Air gap height	8		8		[mm]
	Theoretical linear motor stroke, Xmax	±11.5		±11.5		[mm]
	Magnet weight	2.7		2.7		[kg]
	Total unit net weight excl. packaging	6.6		6.6		[kg]
3, 5	Krm	40		75		[mohm]
3, 5	Erm	0.53		0.50		[-]
3, 5	Kxm	7.6		9.7		[mH]
3, 5	Exm	0.80		0.81		[-]

Note 1 Measured in infinite baffle.

Note 2 Tested in free air (no cabinet).

Note 3 Measured using a semi-constant current source, nominal level 2 mA.

Note 4 Measured at 25 deg. C

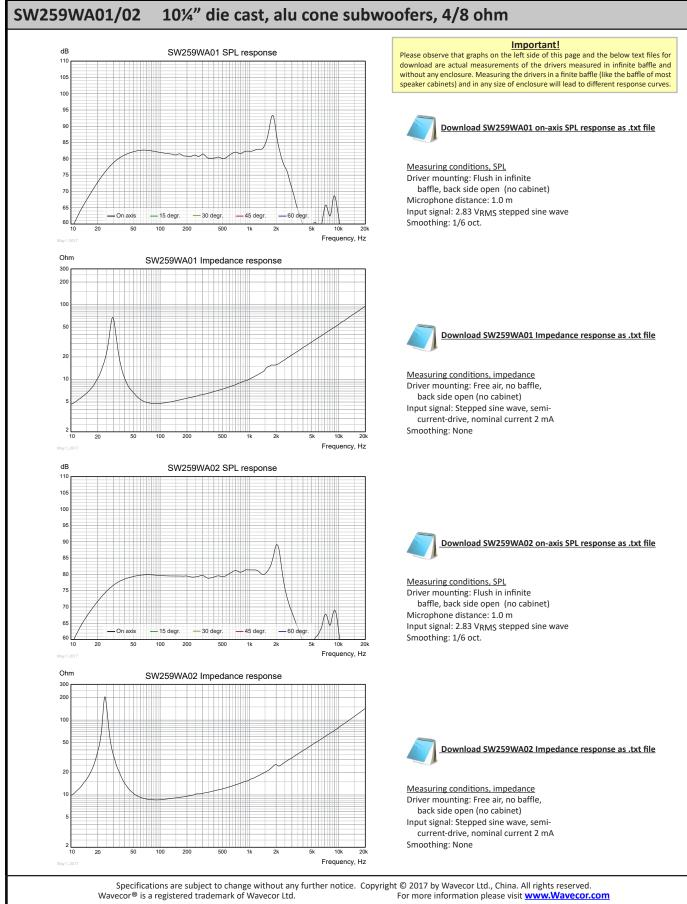
Note 5 It is generally a rough simplification to assume that loudspeaker transducer voice coils exhibit the characteristics of an inductor. Instead it is a far more accurate approach to use the more advanced model often referred to as the "Wright empirical model", also used in LEAP-4 as the TSL model (www.linearx.com), involving parameters K_{rm}, E_{rm}, K_{xm}, and E_{xm}. This more accurate transducer model is described in a technical paper here at our web site.

Note 6 After burn-in specifications are measured 12 hours after exciting the transducer by a 20 Hz sine wave for 2 hours at level 10/14.1 VRMS (4/8 ohm version). The unit is not burned in before shipping.

Specifications are subject to change without any further notice. Copyright © 2017 by Wavecor Ltd., China. All rights reserved. Wavecor® is a registered trademark of Wavecor Ltd. For more information please visit <u>www.Wavecor.com</u>







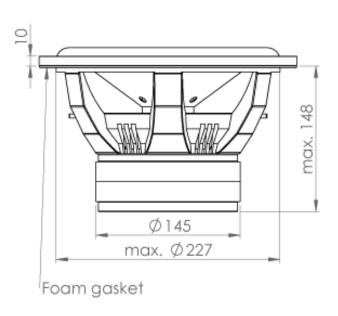
SPECIFICATIONS

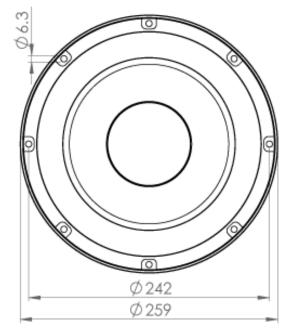


SW259WA01/02 10¼" die cast, alu cone subwoofers, 4/8 ohm

OUTLINE DRAWING (nominal dimensions)

Dimensions in mm





CONNECTIONS



PACKAGING AND ORDERING INFORMATION

Part no. SW259WA01-01	4 ohm version, individual packaging (one piece per box)			
Part no. SW259WA02-01	8 ohm version, individual packaging (one piece per box)			

Latest update: June 28, 2017

Specifications are subject to change without any further notice. Copyright © 2017 by Wavecor Ltd., China. All rights reserved. Wavecor® is a registered trademark of Wavecor Ltd. For more information please visit <u>www.Wavecor.com</u>