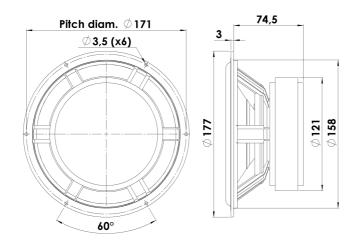


# **CLASSIC**

## **MIDWOOFER**

## 18W/8545-00

The Symmetric Drive (SD-1) concept with copper in the magnet system was invented by Scan-Speak. High-quality magnet system design has thus been a key feature of Scan-Speak design since the companys inception. The Classic woofers are highly praised, and are used in some of the worlds most exceptional high-end Loudspeakers. Some feature Kevlar cones, others have the innovative Carbon fibre paper cones.





### **KEY FEATURES:**

- Patented Symmetrical Drive Motor Design
- · Air Dried Paper/Carbon Fibre Cone
- · 42mm Voice Coil w. Alu foil

- Low-Loss linear suspension
- · Low Damping SBR Rubber Surround

#### **T-S Parameters**

Resonance frequency [fs]	28 Hz
Mechanical Q factor [Qms]	2.30
Electrical Q factor [Qes]	0.30
Total Q factor [Qts]	0.27
Force factor [BI]	8 Tm
Mechanical resistance [Rms]	1.53 kg/s
Moving mass [Mms]	20 g
Suspension compliance [Cms]	1.62 mm/N
Effective diaph. diameter [D]	136 mm
Effective piston area [Sd]	145 cm <sup>2</sup>
Equivalent volume [Vas]	47.6
Sensitivity (2.83V/1m)	88 dB
Ratio BI/√Re	3.41 N/√W
Ratio fs/Qts	106 Hz

#### Notes:

IEC specs. refer to IEC 60268-5 third edition. All Scan-Speak products are RoHS compliant. Data are subject to change without notice. Datasheet updated: February 22, 2011.

#### **Electrical Data**

Unit weight

Liecti icai Data	
Nominal impedance [Zn]	8 Ω
Minimum impedance [Zmin]	6.6 Ω
Maximum impedance [Zo]	47.7 Ω
DC resistance [Re]	5.5 Ω
Voice coil inductance [Le]	0.4 mH
Power Handling	
100h RMS noise test (IEC 17.1)	100 W
Long-term max power (IEC 17.3)	- W
Voice Coil and Magnet Data	
Voice coil diameter	42 mm
Voice coil height	19 mm
Voice coil layers	2
Height of gap	6 mm
Linear excursion	± 6.5 mm
Max mech. excursion	± 10 mm

2.3 kg

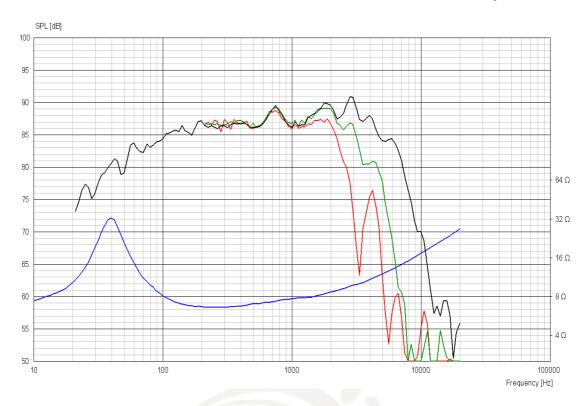




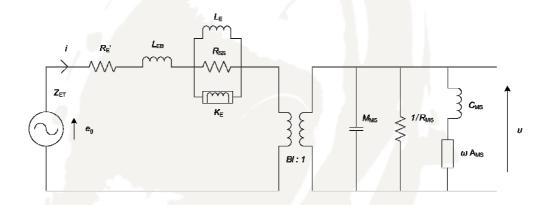
# CLASSIC

## **MIDWOOFER**

## 18W/8545-00



# Advanced Parameters (Preliminary)



### **Electrical data:**

Resistance [Re']	5.65 Ω
Free inductance [Leb]	0.107 mH
Bound inductance [Le]	1.20 mH
Semi-inductance [Ke]	0.0330 SH
Shunt resistance [Rss]	2289 0

### **Mechanical Data**

Force Factor [BI]	7.55 Tm
Moving mass [Mms]	21.8 g
Compliance [Cms]	1.46 mm/N
Mechanical resistance [Rms]	1.560 kg/s
Admittance [Ams]	0.211 mm/N

