

EW 536

Elite Woofer, Ø 5", Ø 3" voicecoil, 6Ω



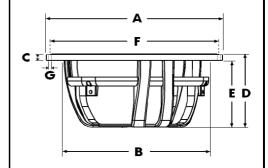
SPECIFICATIONS

01 2011 107 1110110			
General Data			
Overall Dimensions	DxH	143mm(5.63")x65mm(2.55")	
Nominal Power Handling (DIN)	Р	150W	
Transient Power 10ms		1000W	
Sensitivity 2.83V/1M		88dB SPL	
Frequency Response		See graph	
Cone Material		Damped Polymer Composite	
Net Weight	Kg	1.12	
Electrical Data			
Nominal Impedance	Z	6Ω	
DC Resistance	Re	4.5Ω	
Voice Coil Inductance @ 1KHz	LBM	0.38mH	
Voice Coil and Magnet Parameters			
Voice Coil Diameter	DIA	75mm	
Voice Coil Height		16mm	
HE Magnetic Gap Height	HE	5mm	
Max. Linear Excursion	X	± 5.5mm	
Voice Coil Former		Aluminum	
Voice Coil Wire		Hexatech™ Aluminum	
Number Of Layers		2	
Magnet System Type		Hybrid™ Neodymium/Ferrite	
B Flux Density	В	1.0 T	
BL Product	BXL	7.7 N.A	
T-S Parameters			
Suspension Compliance	Cms	0.952 mm/N	
Mechanical Q Factor	Qms	1.16	
Electrical Q Factor	Qes	0.28	
Total Q Factor	Qts	0.22	
Mechanical Resistance		3.18 Kg/s	
Moving Mass	Mms		
Eq. Cas Air Load (liters)	VAS	10.3 Lt	
Resonant Frequency	Fs	45 Hz	
Effective Piston Area	SD	88 cm ²	

FEATURES

- * Uniflow™ Aluminum diecast chassis
- * Hybrid™ Neodymium/Ferrite magnet system
- * 3" Large Hexatech™ Aluminum voice coil
- * High power handling
- * High Xmax
- * Low Qts
- * Low Fs

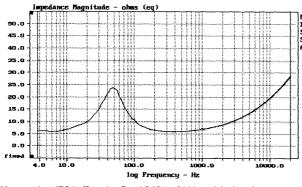
Unit Dimensions

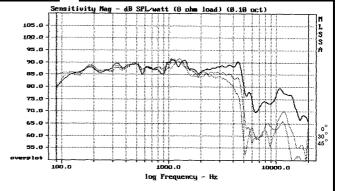


A - Overall diameter	143mm
B - Cut out diameter	121mm
C - Flange thickness	5mm
D - Overall height	65mm
E - Basket depth	60mm
F - Mounting holes location diameter	135mm

G - 6 Mounting holes, at 60° interval,

inner hole diameter Ø 4.2mm





Measured on IEC baffle using Bruel & Kjaer 3144 model microphone.

Morel operate policy of continuous product design improvement, consequently specifications are subject to alteration without prior notice.