SPECIFICATIONS



WF259PA01 10¼" die cast frame, paper cone PA mid/woofer, 8 ohm

The 10%" transducer WF259PA01 is the first product by Wavecor dedicated for Public Address audio systems. It merges the well-know audiophile sound qualities of a typical Wavecor transducer with the common virtues of PA transducers with high sensitivity, high power handling, low distortion, and true-to-the-source sound reproduction.

FEATURES

- Balanced Drive motor structure for optimal drive force symmetry resulting in largely reduced even order harmonic distortion
- Alu shorting ring on center pole below and above air gap to reduce voice coil induction, reduce variation of voice coil induction as a function of voice coil position, and reduce flux variation induced by voice coil current. All with the purpose of reducing large-signal distortion
- Large motor with 3" voice coil diameter for better control and power handling
- Cone made of light and stiff paper formula for high efficiency and uncoloured sound
- Rigid die cast alu chassis with extensive venting for lower air flow speed reducing audible distortion
- Vented voice coil former for reduced distortion and compression
- Vented center pole with dual flares for reduced noise level and compression at large cone
 excursions
- Heavy-duty black fiber glass voice coil former to reduce mechanical losses resulting in better dynamic performance and low-level details
- Low-loss suspension (high Qm) for better reproduction of details and dynamics
- Black plated motor parts for better heat transfer to the surrounding air
- Conex spider for better long-term stability and better durability under extreme conditions



NOMINAL SPECIFICATIONS

		WF259PA01		
Notes	Parameter	Before	After	Unit
		burn-in	burn-in	
	Nominal size	10¼		[inch.]
	Nominal impedance	8		[ohm]
	Recommended max. upper frequency limit	1.5		[kHz]
1, 3	Sensitivity, 2.83V/1m (calculated from T/S parameters)	94		[dB]
2	Power handling, short term, IEC 268-5, no additional filtering			[W]
2	Power handling, long term, IEC 268-5, no additional filtering			[W]
2	Power handling, continuous, IEC 268-5, no additional filtering	300		[W]
	Effective radiating area, Sd	370		[cm²]
3, 6	Resonance frequency (free air, no baffle), F _S	55		[Hz]
	Moving mass, incl. air (free air, no baffle), M _{ms}	56		[g]
3	Force factor, Bxl	17		[N/A]
3, 6	Suspension compliance, Cms	0.15		[mm/N]
3, 6	Equivalent air volume, Vas	29		[lit.]
3, 6	Mechanical resistance, R _{ms}	1.6		[Ns/m]
3, 6	Mechanical Q, Q _{ms}	12		[-]
3, 6	Electrical Q, Qes	0.38		[-]
3, 6	Total Q, Qts	0.37		[-]
4	Voice coil resistance, RDC	5.65		[ohm]
5	Voice coil inductance, Le (measured at 10 kHz)	0.38		[mH]
	Voice coil inside diameter	76		[mm]
	Voice coil winding height	17 8		[mm]
	Air gap height			[mm]
	Theoretical linear motor stroke, Xmax	±4.5		[mm]
	Magnet weight			[kg]
	Total unit net weight excl. packaging	8	.2	[kg]
3, 5	K _{rm}	2.3		[mohm]
3, 5	E _{rm}	0.74		[-]
3, 5	K _X m	4	.5	[mohm]
3, 5	Exm	0.	76	[-]

Note 1 Measured in infinite baffle.

Specifications are subject to change without any further notice. Copyright © 2017 by Wavecor Ltd., Guangzhou, China. All rights reserved. Wavecor® is a registered trademark of Wavecor Ltd. For more information please visit www.Wavecor.com

Note 2 Tested in free air (no cabinet).

Note 3 Measured using a semi-constant current source, nominal level 2 mA.

Note 4 Measured at 25 deg. C

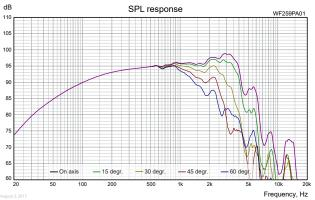
Note 5 It is generally a rough simplification to assume that loudspeaker transducer voice coils exhibit the characteristics of an inductor. Instead it is a far more accurate approach to use the more advanced model often referred to as the "Wright empirical model", also used in LEAP-4 as the TSL model (www.linearx.com), involving parameters K_{TM}, E_{TM}, K_{XM}, and E_{XM}. This more accurate transducer model is described in a technical paper here at our web site.

Note 6 After burn-in specifications are measured 12 hours after exciting the transducer by a 20 Hz sine wave for 2 hours at level 14.1 VRMS. The unit is not burned in before shipping.

SPECIFICATIONS



WF259PA01 101/4" die cast frame, paper cone PA mid/woofer, 8 ohm



Important!

Please observe that graphs on the left side of this page and the below text files for download are actual measurements of the drivers measured in infinite baffle and without any enclosure. Measuring the drivers in a finite baffle (like the baffle of most speaker cabinets) and in any size of enclosure will lead to different response curves.



Download WF259PA01 on-axis SPL response as .txt file

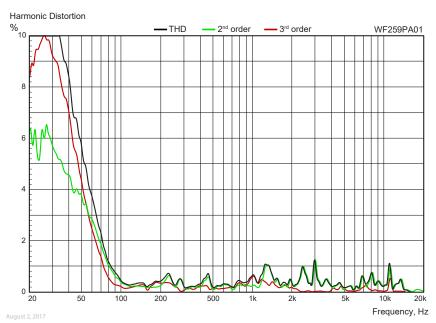
Measuring conditions, SPL
Driver mounting: Flush in infinite
baffle, back side open (no cabinet)
Microphone distance: 1.0 m
Input signal: 2.83 V_{RMS} stepped sine wave
Smoothing: 1/6 oct.



Download WF259PA01 Impedance response as .txt file

Measuring conditions, impedance Driver mounting: Free air, no baffle, back side open (no cabinet) Input signal: Stepped sine wave, semicurrent-drive, nominal current 2 mA Smoothing: None

HARMONIC DISTORTION



Measuring conditions, harmonic distortion
Driver mounting: In sealed, heavily stuffed enclosure,
internal volume 15 lit.,
Microphone distance: 0.5 m
Input signal: Stepped sine wave, 15.5 VRMS
Smoothing: 1/12 oct. Smoothing: 1/6 oct.

Specifications are subject to change without any further notice. Copyright © 2017 by Wavecor Ltd., Guangzhou, China. All rights reserved. Wavecor® is a registered trademark of Wavecor Ltd. For more information please visit www.Wavecor.com

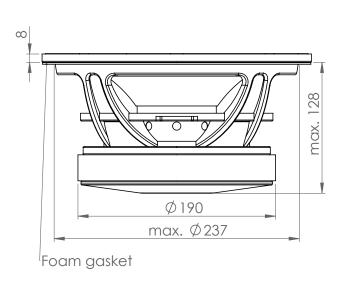
SPECIFICATIONS

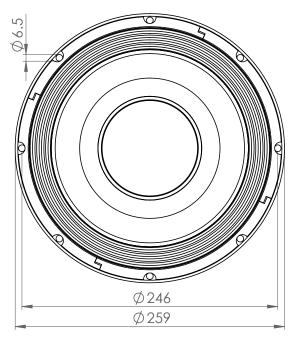


WF259PA01 101/4" die cast frame, paper cone PA mid/woofer, 8 ohm


OUTLINE DRAWING (nominal dimensions)

Dimensions in mm





CONNECTIONS



PACKAGING AND ORDERING INFORMATION

Part no. WF259PA01-01 8 ohm version, individual packaging (one piece per box)

Latest update: August 3, 2017